

MX860950A

HSDPA Measurement Software

(For MS8609A Digital Mobile Radio Transmitter Tester)



For Evaluation of HSDPA Transmission Systems

Supporting HSDPA (High Speed DownLink Packet Access)

- From R&D & Manufacturing to Construction & Maintenance -

MX860950A HSDPA Measurement Software is the application software designed for MS8609A Digital Mobile Radio Transmitter Tester.

The installation of MX860950A enables the evaluation of transmitter side conforming to HSDPA standards.

Features

- Base-band signal analysis for max. 4 multi carriers
- Modulation analysis per/ multi code channel
- CCDF measurement for 4 multi carriers

MX860950A measurement item

Modulation analysis:

Carrier frequency, Vector error (EVM), Phase error, Magnitude error

Code domain analysis:

Code domain power, Code domain error

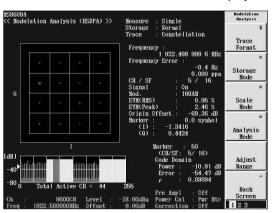
Demodulation data display

Amplitude measurement: Transmission power, Linearity

CCDF measurement
IQ level measurement

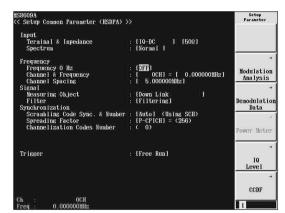
Modulation analysis (constellation)

Display pattern is selective from either constellation only or constellation and code domain. Constellation of the code channel selected on code domain screen is displayed.



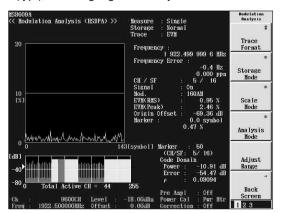
Parameter setup

This setup screen is for conditions necessary for HSDPA analysis, such as modulation accuracy and code domain power measurement. Measurement is performed with simple operations after parameter setup.



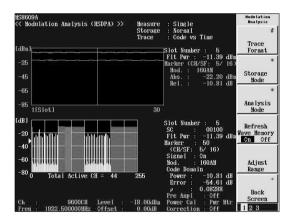
Modulation analysis (vector error)

Display pattern is selective from either vector error only or vector error and code domain. Residual vector error (rms) is 1% (typ.), enabling high-accuracy measurement.



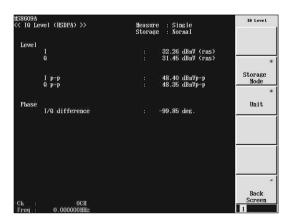
Code domain analysis

Code vs Slot can be displayed as well as normal code domain analysis display.



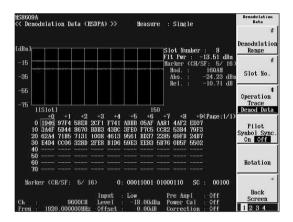
IQ level measurement

Input voltage (rms value, p-p value) for IQ can be measured.



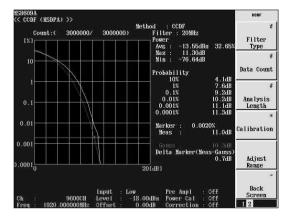
Demodulation data display

Demodulation data display of multiple signals including 16QAM (10 frames max.) is available per code channel. Max. 10 frames of demodulation data can be outputted to a PC card.



CCDF measurement

Display pattern is selective from either CCDF for instantaneous power and average power difference or APD. CCDF for 4 multi carriers can be measured.



Specifications

Following specifications are guaranteed after optimized internal level (Range of internal receiver is automatically adjusted by pushing Adjust Range key).

Modulation/ frequency measurement	Measurement frequency range	50 MHz to 3 GHz, 50 MHz to 2.3 GHz (when MS8609A-08 is installed)
	Measurement level range	−60 to +20 dBm (average power within burst, pre-amp off*1)
		−80 to +10 dBm (average power within burst, pre-amp on*1)
	Carrier frequency accuracy	± (reference oscillator accuracy ±10 Hz), at 1 code channel (Modulation methods: QPSK)
		Input level: \geq -30 dBm (pre-amp off* ¹), \geq -40 dBm (pre-amp on* ¹)
	Modulation accuracy	Residual vector error: <2.0%(rms), at 1 code channel (Modulation methods: QPSK)
		Input level: ≥-30 dBm (pre-amp off*1), ≥-40 dBm (pre-amp on*1)
		Origin offset accuracy: ±0.5 dB, at 1 code channel (Modulation methods: QPSK)
		Input level: \geq -30 dBm (pre-amp off*1), \geq -40 dBm (pre-amp on*1)
		For the signals with Origin Offset = -30 dBc
	Waveform display	Displays the following items for 1CH to multi CH input signals
		Constellation
		Vector error
		Phase error
		Amplitude error
	Measurement frequency	50 MHz to 3 GHz, 50 MHz to 2.3 GHz (When MS8609A-08 option is installed)
	range	50 MHZ to 5 GHZ, 50 MHZ to 2.5 GHZ (WHEIT MIS6009A-06 Option is installed)
	Measurement level range	−60 to +20 dBm (average power within burst, pre-amp off*1)
		−80 to +10 dBm (average power within burst, pre-amp on*1)
	Code domain power	Input level: ≥-10 dBm (pre-amp off*1), ≥-20 dBm (pre-amp on*1)
		Modulation methods: QPSK
Code domain analysis		Accuracy: ±0.1 dB (code power: ≥-10 dBc), ±0.3 dB (code power: ≥-25 dBc),
		the input signal does not have the origin offset
	Code domain error	Input level: ≥ -10 dBm (pre-amp off*1), ≥ -20 dBm (pre-amp on*1)
		Modulation methods: QPSK
		Spread factor: 512
		Residual error: <-50 dB, the input signal does not have the origin offset
		Accuracy: ±0.5 dB (Error: -30 dBc), the input signal does not have the origin offset
	Display function	Code domain power, code domain error display
		Supporting SF: 4 to 512
		SF auto-detect function is equipped.
		SCH level measurement function is equipped.
	Code vs. Slot measurement	Code domain power is measured per slot (Max.150 slots) for the specified code channel.
		(supporting compressed mode)

Amplitude measurement	Measurement frequency range	50 MHz to 3 GHz, 50 MHz to 2.3 GHz (when MS8609A-08 is installed)
	Measurement level range	-60 to +20 dBm (average power within burst, pre-amp off*¹)
		−80 to +10 dBm (average power within burst, pre-amp on*1)
	Tx power measurement	After level calibration with built-in power meter (executed automatically by a key push)
		Measurement range:
		-20 to +20 dBm (average power within burst, pre-amp off*1)
		-20 to +10 dBm (average power within burst, pre-amp on*1)
		Accuracy: ±0.4 dB
	Power measurement linearity	±0.2 dB (0 to -40dB) unchanged reference level setup after range adjustment
		Input level: \geq -30 dBm (pre-amp off*1), \geq -40 dBm (pre-amp on*1)
	Filter select function	Power value after passing RRC (α = 0.22) filter can be measured
CCDF	Measurement frequency range	50 MHz to 3 GHz, 50 MHz to 2.3 GHz (when MS8609A-08 is installed)
	Measurement level range	-60 to +20 dBm (average power within burst, pre-amp off*1)
		−80 to +10 dBm (average power within burst, pre-amp on*1)
measurement	Measurement methods	CCDF:
		Displays an accumulation distribution of a ratio between instantaneous power and average
		power
		APD: Displays a distribution of a ratio between instantaneous power and average power
	Filter select function	20 MHz, 10 MHz, 5 MHz, 3 MHz, RRC: α = 0.22, RC: α = 0.22
	Input methods	Balance, Unbalance
	Input impedance	1 M Ω (parallel capacitance: <100 pF), 50 Ω
Electric	Input level range	Balance input
		Differential voltage: 0.1 to 1.0 Vp-p, In-phase voltage: ≤±2.5 V (at input terminal)
		Unbalance input: 0.1 to 1.0 Vp-p (at input terminal), DC/AC coupling: Changeable
	Measurement items	Modulation accuracy, code domain power, amplitude, IQ level
performance		Modulation accuracy measurement
(IQ input)		Residual vector error: <2.0%(rms), typical 1.0%(rms), the input signal does not have the
		origin offset
		Input level: ≥0.1 V(rms), DC coupling
	IQ level measurement	Level measurement: Measures input level of I and Q (rms, p-p)
		IQ phase difference measurement:
		When the CW signal is inputted to I and Q input terminals, measures and displays the phase
		difference between I- and Q- phase signals.

^{*1:} Can be set when MS8609A-08 option is installed in the main frame.

Ordering Information

Please specify the model/order number, name, and quantity when ordering.

Model/Order No.	Name	
MX860950A	- Main frame - HSDPA Measurement Software	
JT32MA3-NT1 W2131AE	Standard accessories –PC-ATA card (32MB, for MX860950A software backup):MX860x50A operation manual (Vol. 1):	1 pc 1 copy

Note:





ANRITSU CORPORATION

1800 Onna, Atsugi-shi, Kanagawa, 243-8555 Japan Phone: +81-46-223-1111 Fax: +81-46-296-1264

• U.S.A.

ANRITSU COMPANY TX OFFICE SALES AND SERVICE

1155 East Collins Blvd., Richardson, TX 75081, U.S.A. Toll Free: 1-800-ANRITSU (267-4878)

Phone: +1-972-644-1777 Fax: +1-972-644-3416

Canada

ANRITSU ELECTRONICS LTD.

700 Silver Seven Road, Suite 120, Kanata, ON K2V 1C3, Canada Phone: +1-613-591-2003 Fax: +1-613-591-1006

Brasil

ANRITSU ELETRÔNICA LTDA.

Praca Amadeu Amaral, 27 - 1 andar 01327-010 - Paraiso, Sao Paulo, Brazil Phone: +55-11-3283-2511 Fax: +55-11-3886940

U.K.

ANRITSU LTD.

200 Capability Green, Luton, Bedfordshire LU1 3LU, U.K. Phone: +44-1582-433280 Fax: +44-1582-731303

Germany ANRITSU GmbH

Grafenberger Allee 54-56, 40237 Düsseldorf, Germany Phone: +49-211-96855-0 Fax: +49-211-96855-55

France

ANRITSU S.A.

9, Avenue du Québec Z.A. de Courtabœuf 91951 Les Ulis Cedex, France Phone: +33-1-60-92-15-50 Fax: +33-1-64-46-10-65

Italy

ANRITSU S.p.A.

Via Elio Vittorini, 129, 00144 Roma EUR, Italy Phone: +39-06-509-9711 Fax: +39-06-502-2425

Sweden

ANRITSU AB

Borgafjordsgatan 13 164 40 Kista, Sweden Phone: +46-853470700 Fax: +46-853470730

Denmark

Anritsu AB Danmark

Korskildelund 6 DK - 2670 Greve, Denmark Phone: +45-36915035 Fax: +45-43909371

Singapore

ANRITSU PTE LTD.

10, Hoe Chiang Road #07-01/02, Keppel Towers, Singapore 089315 Phone: +65-6282-2400 Fax: +65-6282-2533

Hong Kong ANRITSU COMPANY LTD.

Suite 923, 9/F., Chinachem Golden Plaza, 77 Mody Road, Tsimshatsui East, Kowloon, Hong Kong, China Phone: +852-2301-4980 Fax: +852-2301-3545

• P. R. China

ANRITSU COMPANY LTD.

Beijing Representative Office

Room 1515, Beijing Fortune Building, No. 5 North Road, the East 3rd Ring Road, Chao-Yang District Beijing 100004, P.R. China Phone: +86-10-6590-9230

Korea

ANRITSU CORPORATION 8F Hyun Juk Bldg. 832-41, Yeoksam-dong, Kangnam-ku, Seoul, 135-080, Korea Phone: +82-2-553-6603 Fax: +82-2-553-6604

Australia

ANRITSU PTY LTD.

Unit 3/170 Forster Road Mt. Waverley, Victoria, 3149,

Australia Phone: +61-3-9558-8177 Fax: +61-3-9558-8255

• Taiwan

ANRITSU COMPANY INC.

7F, No. 316, Sec. 1, NeiHu Rd., Taipei, Taiwan Phone: +886-2-8751-1816

Fax: +886-2-8751-1817

050114

Printed on 70%